

Section A (inside) • Section B (inside) • Section C (inside) • Section D (inside)

(straight panels of escalators only, does not include curved pieces at top & bottom; note panels start with A#3)

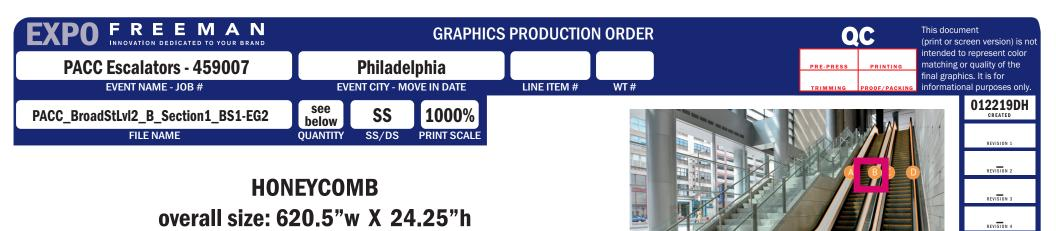
location: LEVEL 1 Broad Street Lobby – Section1 – BS1-EG2

REVISION 5

REVISION 6

Section A sample, facing Inside (with info, codes, etc.)

BS1-EG2-A3In		BS1-EG2-A4In		BS1-EG2-A5In		BS1-EG2-A6In		BS1-EG2-A7In	BS1-EG2-A8I
twork here sponsor a sponsor artwork here	irtwork here sponsor	sponsor artwork h artwork here	here si sponsor artwork her	oonsor artwork here e sponsor artwor	sponsor artworl k here	k here sponsor artwo sponsor artwork here	rk here sponsor artv	sponsor artwork here vork here sponsor artv	sponsor artwo work here
	I				I				
ection A basic tem om of escalator (#3)	plate							tc	op of escalator (#7)
118"w X 24.25"h qty. 1	break	118"w X 24.25' qty. 1	"h	118"w X 24.25" qty. 1	l h	118"w X 24.25"h qty. 1	break	118"w X 24.25"h qty. 1	▲ 30.5"w X 24.25"h qty. 1
		qty. 1 hows\2019\FREE	break		break				X 24.25"h



Section A (inside) • Section B (inside) • Section C (inside) • Section D (inside)

(straight panels of escalators only, does not include curved pieces at top & bottom; note panels start with A#3)

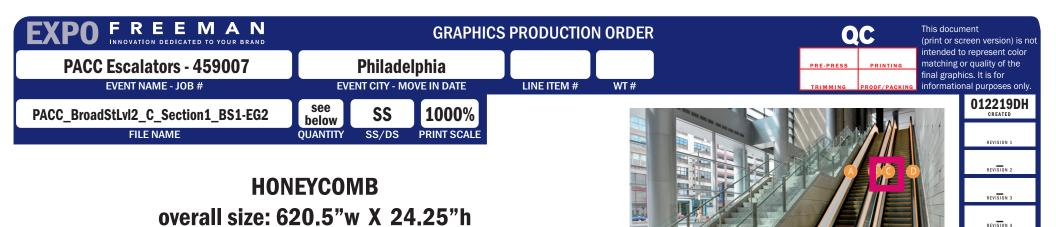
location: LEVEL 1 Broad Street Lobby – Section1 – BS1-EG2

REVISION 5

REVISION 6

Section B sample, facing Inside (with info, codes, etc.)

BS1-EG2-B8In		BS1-EG2-B7In		BS1-EG2-B6In		BS1-EG2-B5In		BS1-EG2-B4In	BS1-EG2-B3lr
work here sponso sponsor artwork here	or artwork here sponsor a	sponsor artwork artwork here	< here spor sponsor artwor'< here	nsor artwork here sponsor artwork h	sponsor artwork he nere sp	ere sponsor artwo ponsor artwork here	rk here sponsor artv	sponsor artwork here vork here sponsor artv	sponsor artwo work here
	I				I		1		
ection B basic tel	mplate							bottor	n of escalator (#3)
118"w X 24.25"h	•	118"w X 24.25	5"h	118"w X 24.25"h	∧	118"w X 24.25"h	•	118"w X 24.25"h	▲ 30.5"w
qty. 1		qty. 1		qty. 1		qty. 1		qty. 1	X
	I		1		1		1		24.25"h
	l break		break		break		 break		24.25 [~] n qty. 1
P:\Avon\BRANCH\		hows\2019\FRE		Cindy McAuliffe		NEW YORK	NOTE	S/SHIP TO:	qty. 1
P:\Avon\BRANCH\				Cindy McAuliffe		NEW YORK	NOTE	ement codes can be put on als for help with installation	
P:\Avon\BRANCH\ Cory Tang	Graphics\S		EEMAN	-			NOTE plac deca	· ·	qty. 1



Section A (inside) • Section B (inside) • Section C (inside) • Section D (inside)

(straight panels of escalators only, does not include curved pieces at top & bottom; note panels start with A#3)

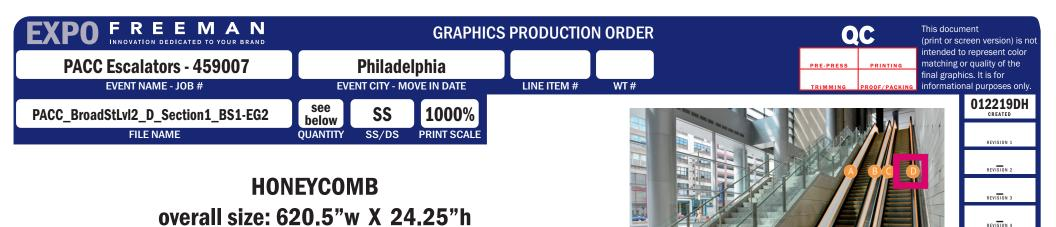
location: LEVEL 1 Broad Street Lobby – Section1 – BS1-EG2

REVISION 5

REVISION 6

Section C sample, facing Inside (with info, codes, etc.)

BS1-EG2-C3In		BS1-EG2-C4In		BS1-EG2-C5In		BS1-EG2-C6In		BS1-EG2-C7In	BS1-EG2-C
work here sponsor a sponsor artwork here	artwork he <mark>r</mark> e sponsor a	sponsor artwork h artwork here	nere sp sponsor artwork here		sponsor artwork h ere s	ere sponsor artwo ponsor artwork here	ork here sponsor artw	sponsor artwork here ork here sponsor artv	sponsor artwo work hare
							l		I
ction C basic ten	ıplate								
om of escalator (#3)	•							to	op of escalator (#7)
									1
118"w X 24.25"h	↑	118"w X 24.25"	'h 🔺	118"w X 24.25"h	•	118"w X 24.25"h	•	118"w X 24.25"h	▲ 30.5"w
118"w X 24.25"h qty. 1		118"w X 24.25" qty. 1	'h	118"w X 24.25"h qty. 1	1	118"w X 24.25"h qty. 1	1	118"w X 24.25"h qty. 1	▲ 30.5"w X 24.25"h
	break		'h h break		break		break		X
	break							qty. 1	X 24.25"I
	iraphics\Si	qty. 1 hows\2019\FREE	break	qty. 1 Cindy McAuliffe	break	qty. 1 NEW YORK	NOTES	qty. 1 S/SHIP TO:	X 24.25"I qty. 1
qty. 1	FILE LOCATION	qty. 1 hows\2019\FREE	break	qty. 1	break	qty. 1	NOTES place decal	qty. 1	X 24.25"h



REVISION 5

REVISION 6

location: LEVEL 1

Broad Street Lobby - Section1 - BS1-EG2

Section D sample, facing Inside (with info, codes, etc.)

Section A (inside) • Section B (inside) • Section C (inside) • Section D (inside)

(straight panels of escalators only, does not include curved pieces at top & bottom; note panels start with A#3)

sponsor attwork here sponsor attwork here <th colspan="2">BS1-EG2-D8In</th> <th colspan="2">BS1-EG2-D7In</th> <th></th> <th>BS1-EG2-D6In</th> <th></th> <th>BS1-EG2-D5In</th> <th> </th> <th>BS1-EG2-D4</th> <th>Hn BS1-EG2-D3</th>	BS1-EG2-D8In		BS1-EG2-D7In			BS1-EG2-D6In		BS1-EG2-D5In		BS1-EG2-D4	Hn BS1-EG2-D3
op of escalator (#7) bottom of escalator (#3) 118"w X 24.25"h qty. 1 30.5"v X 24.25" qty. 1 P:\Avon\BRANCH\Graphics\Shows\2019\FREEMAN FILE LOCATION Cindy McAuliffe Layout specialist NEW YORK PRODUCTION CITY Notes/SHIP TO: placement codes can be put on decals for help with installation at show site coding starts with #3 PAGE 4											
bp of escalator (#7) bottom of escalator (#3 118"w X 24.25"h qty. 1 30.5"v x 24.25" qty. 1 P:\Avon\BRANCH\Graphics\Shows\2019\FREEMAN FILE LOCATION Cindy McAuliffe Layour specialist NEW YORK PRODUCTION city NOTES/SHIP TO: placement codes can be put on decals for help with itstaliation at show site coding starts with #3 PAGE 4											
P:\Avon\BRANCH\Graphics\Shows\2019\FREEMAN Cindy McAuliffe NEW YORK placement codes can be put on decals for help with installation at show site coding starts with #3 PAGE 4	p of escalator (#7) 118"w X 24.2	5"h	118"w X qt							qty. 1	
Corv Tang Pennsylvania C C SEE ABOVE coding starts with #3	P:\Avon\BRAM			9\FREEMAN		•	fe			placement codes can be decals for help with insta	put on Illation PAGE 4 O
ACCOUNT EXECUTIVE FACILITY PLACEMENT INSTALL DATE & TIME DISMANTLE DATE & TIME AS CURVED PLACEMENT	Corv Tan	g	Pennsvlv	ania C C	I	SEE ABOVE	: 1			coding starts with #	3