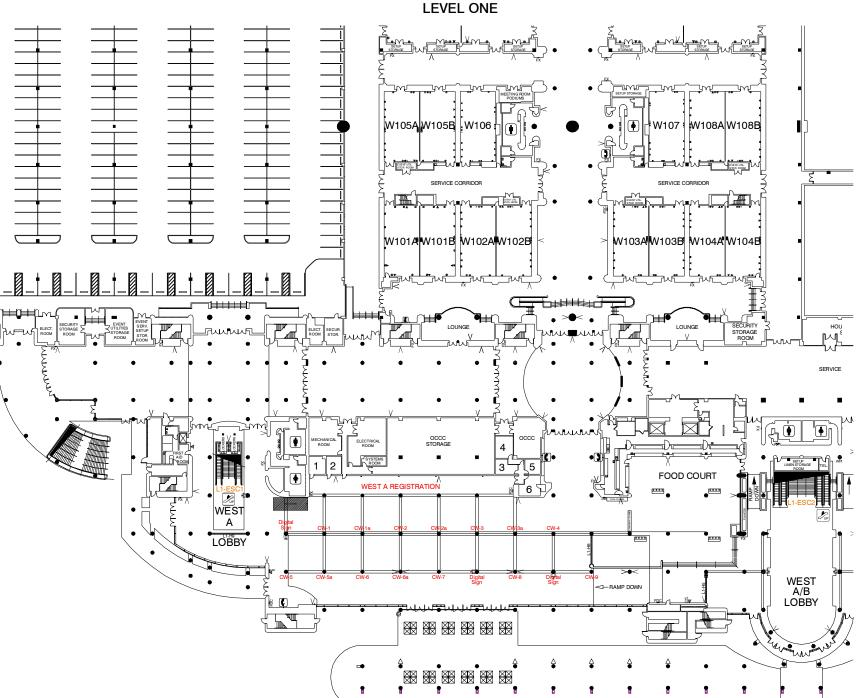
WEST A - REGISTRATION AREA

DIMS FOR COLUMN WRAP LEVEL ONE







L1 | Tab Name: PLAN

File Name:

umns\Reg A-B

Path: O:\Design\Perm\BUILDING\FLORIDA_Orlando\OCCC\OCCC\Sp

FREEMAN

DRAWING STARTED: 9/20/2016 G HURTADO SERDC-O

DRAWING NAME:

L1.dwg

HALL NAME: WEST REGISTRATION A

NOT TO SCALE

DISCLAIMER

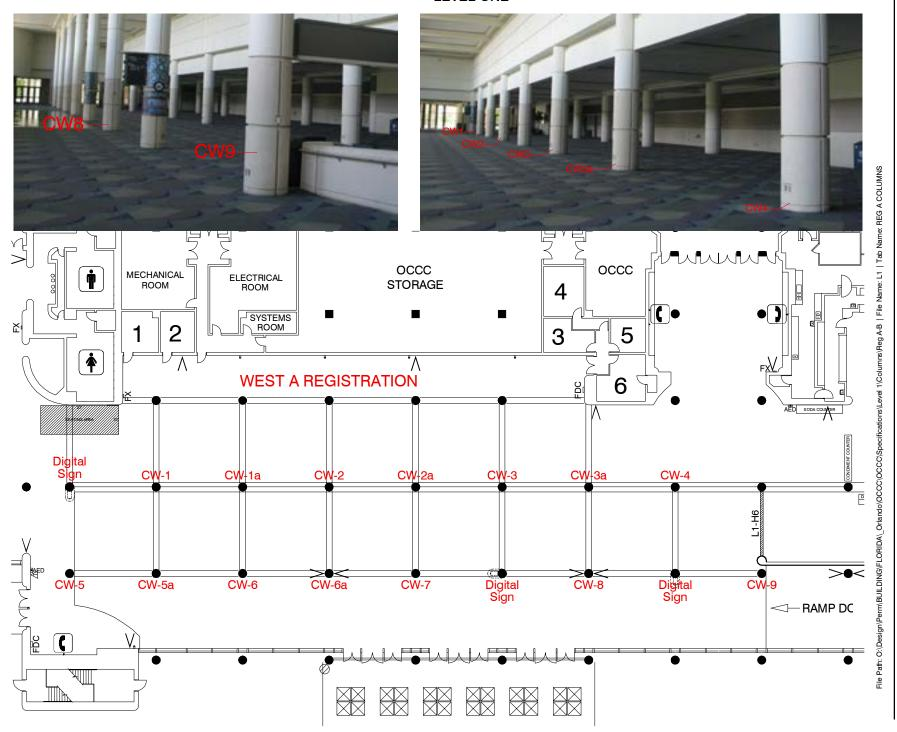
EVERY EFFORT HAS BEEN MADE TO
ENSURE THE ACCURACY OF ALL
INFORMATION CONTAINED ON THIS
FLOORPLAN. HOWEVER NO WARRANTIES
EITHER EXPRESSED OR IMPLIED ARE
MADE WITH RESPECT TO THIS FLOORPLA
IF THE LOCATION OF BUILDING COLUMN:
UTILITIES OR OTHER ARCHITECTURAL
COMPONENTS OF THE FACILITY IS
A CONSIDERATION IN THE CONSTRUCTIC
OR USAGE OF AN EXHIBIT, IT IS THE SOL
RESPONSIBILITY OF THE EXHIBITOR TO
PHYSICALLY INSPECT THE FACILITY TO

VERIFY ALL DIMENSIONS AND LOCATION:

OCOPYRIGHT 2007, FREEMAN CO.
ALL RIGHTS RESERVED.

WEST A - REGISTRATION AREA

DIMS FOR COLUMN WRAP LEVEL ONE







FREEMAN

DRAWING STARTED: 9/20/2016 G HURTADO SERDC-O

DRAWING NAME:

L1.dwg

HALL NAME: WEST REGISTRATION A

NOT TO SCALE

DISCLAIMER

EVERY EFFORT HAS BEEN MADE TO
ENSURE THE ACCURACY OF ALL
INFORMATION CONTAINED ON THIS
FLOORPLAN. HOWEVER NO WARRANTIES
EITHER EXPRESSED OR IMPLIED ARE
MADE WITH RESPECT TO THIS FLOORPLA
IF THE LOCATION OF BUILDING COLUMN:
UTILITIES OR OTHER ARCHITECTURAL
COMPONENTS OF THE FACILITY IS
A COMSIDERATION IN THE CONSTRUCTIC
ORUSIDERATION IN THE CONSTRUCTIC
ORUSAGE OF AN EXHIBIT, IT IS THE SOL
RESPONSIBILITY OF THE EXHIBITOR TO
PHYSICALLY INSPECT THE FACILITY TO

VERIFY ALL DIMENSIONS AND LOCATION:

OCOPYRIGHT 2007, FREEMAN CO.
ALL RIGHTS RESERVED.



WEST A - REGISTRATION AREA

DIMS FOR COLUMN WRAP LEVEL ONE











FREEMAN

DRAWING STARTED: 9/20/2016 G HURTADO SERDC-O

DRAWING NAME: L1.dwg

HALL NAME: WEST REGISTRATION A

NOT TO SCALE

DISCLAIMER

EVERY EFFORT HAS BEEN MADE TO EVERY EFFORT HAS BEEN MADE TO ENSURE THE ACCURACY OF ALL INFORMATION CONTAINED ON THIS FLOORPLAN. HOWEVER NO WARRANTIES EITHER EXPRESSED OR IMPLIED ARE MADE WITH RESPECT TO THIS FLOORPLA IF THE LOCATION OF BUILDING COLUMN: UTILITIES OR OTHER ARCHITECTURAL COMPONENTS OF THE FACILITY IS A CONSIDERATION IN THE CONSTRUCTIC OR USAGE OF AN EXHIBIT, IT IS THE SOULD RESPONSIBILITY OF THE EXHIBITIOR TO PHYSICALLY INSPECT THE FACILITY TO VERIFY ALL DIMENSIONS AND LOCATION:

[©]COPYRIGHT 2007, FREEMAN CO. ALL RIGHTS RESERVED.

2"-

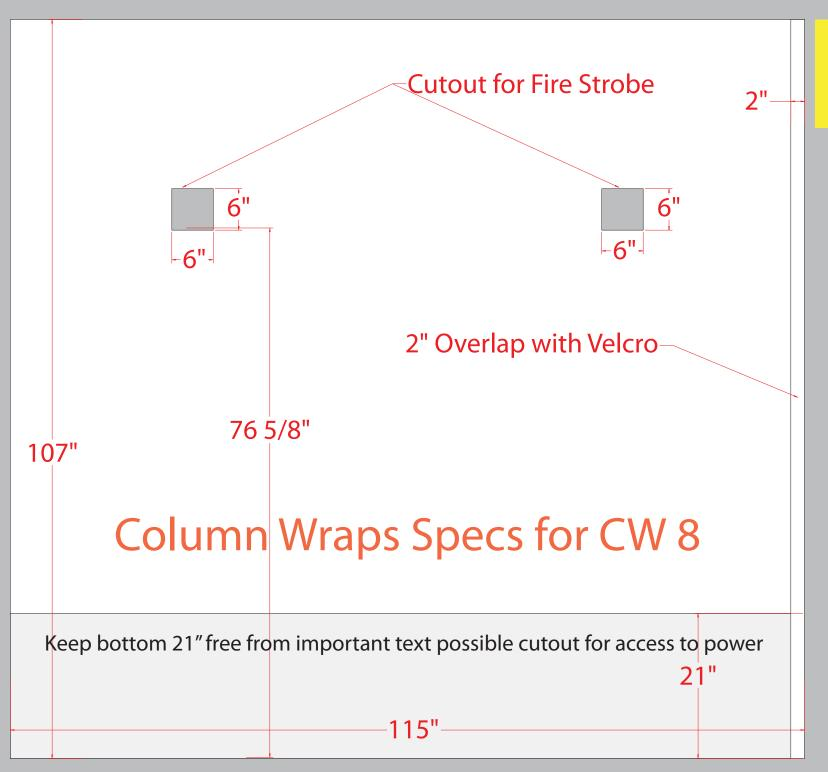
Note: When creating art avoid crossing the seam with important elements such as logos and text

Column Wraps Specs CW1-CW7 & CW9

2" Overlap with Velcro

107"

Keep bottom 21" free from important text possible cutout for access to power 21"



Note: When creating art avoid crossing the seam with important elements such as logos and text

