





DRAWING STARTED: 12/4/2013 GH

FILE PATH:
O:\Design\Perm\BUILDI 2\Columns\South

Hall-Columns.dwg DRAWING NAME SOUTH HALL-COLUMNS

HALL NAME: SOUTH HALL A

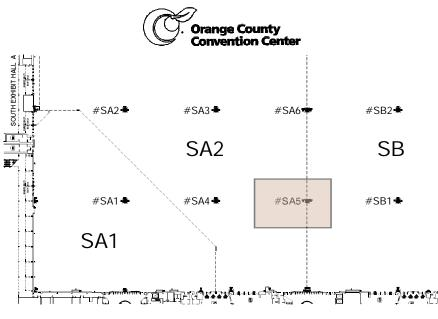
NOT TO SCALE

DISCLAIMER

DISCLAIMER

EVERY EFFORT HAS BEEN MADE TO
ENSURE THE ACCURACY OF ALL
INFORMATION CONTAINED ON THIS
FLOORPLAN. HOWEVER NO WARRANITIES,
ETHER EXPRESSED OR IMPLED ANA
METHOR SHAPESSED OR INFORMATION
MUST BE ANA
MORE WITH RESPECT TO THIS FLOORPLAN.
UTUAL TO SHAPE AS A CONTRIBUTION OF THE FACILITY IS
A CONSIDER AND IN ITHE CONSTRUCTION
OR USAGE OF AN EXHIBIT, IT IS THE SOLE
RESPONSIBILITY OF THE EMPRISOR TO
VERHIFY ALL DIMENSIONS AND LOCATIONS.
COPPRISENT 202 THERMATION.

COPYRIGHT 2007, FREEMAN CO. ALL RIGHTS RESERVED.



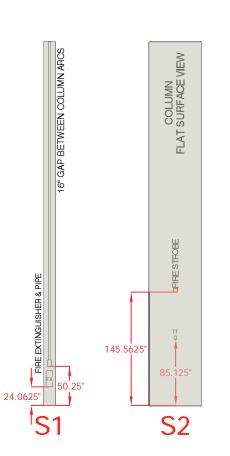
16" GAP BETWEEN COLUMN ARCS

S7

COLUMN FLAT SURFACE VIEW

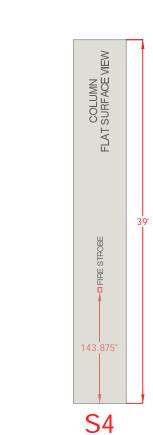
FIRE STROBE

S8



5'-8.1875"

5'-8.25'



5'-8.25"

5'-8.1875"

6" GAP BETWEEN COLUMN ARCS

S3

