HIMSS25 Booth Selection Informational Webinar

Thursday, February 8, 2024



Global Health Conference & Exhibition | March 3-6 | Las Vegas, NV

Reminders



Your line was muted when you joined the call

If you have any questions throughout the presentation, please save until Q&A time as we may answer later in the presentation. During Q&A time, please use the chat box in the bottom of your screen.



This webinar will be recorded

The recording and slides will be sent to all attendees via email within a few hours after the presentation. Please utilize the links throughout the slides for additional information.




Today we will cover:

- HIMSS25 Dates
- Booth Selection Timeline
- HIMSS25 Booth Selection Opportunities
- Fees and Deposit Requirements
- Appointment Information/Process
- HIMSS25 Floor Plan and Logistics
- Additional Booth Selection Information & Resources



• Questions





HIMSS25 Dates

- Global Health Conference Dates:
 - March 3-6, 2025
 - Venetian Expo Center and Caesar's Forum Las Vegas, NV
- Preconference Sessions, Opening Reception
 - Monday, March 3, 2025
- Exhibition Dates:
 - March 4-6, 2025 (Tuesday Thursday)





HIMSS25 Booth Selection Timeline

Important Dates	
January 29, 2024	Anchor Selection Begins
February 26 - March 1, 2024	Top 200 companies select virtually before HIMSS24
March 11-14, 2024	Onsite Booth Selection at HIMSS24 Again this year, we will be located on the show floor! Hall D, Booth 7058 (adjacent to the Digital Health Technology Park)

Note:

- Booth selection appointment times are scheduled in exhibitor priority point order.
- Booth selection order is based on points as of December 31, 2023.



6

Booth Selection Opportunities



HIMSS25 Booth Selection Opportunities

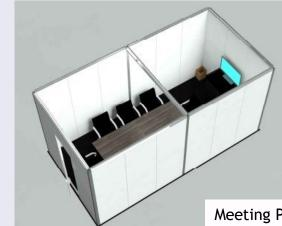
The following are available to select during your HIMSS24 Booth Selection Appointment:

Standard Booth Space - Zone 1 and Premium Zone

- Space begins at 10'x10'
- (5) badges per 10'x10' booth
- Listing in HIMSS printed onsite guide, website, mobile app

Meeting Place Rooms - 10'x20' and 20'x20' options

- Meeting room structure with ceiling, carpet and locking door
- Conference table and 8 boardroom style chairs
- 42" monitor, Electrical, Internet line (shared T1 line)
- Exhibitor/Client Badges 10 (you determine the mix)
- Priority Points 5 (9 points for 20'x20' option)



HIMSS

Meeting Place example

Vendor Headquarters - 10'x20'

- Must have an exhibit space to purchase
- Meeting room structure with locking door does not include ceiling
- Carpeted floors
- Priority Points 2

Meeting Pods

- 10'x10' semi-private meeting space
- Low wall structure with company logo
- Table with 4 chairs
- Electrical and Internet line (shared T1 line)
- Carpeted floors
- Exhibitor/Client Badges 5 (you determine the mix)
- Priority Points 2



Meeting Pod example

HIMSS25 Booth Selection Opportunities

Topic-focused turnkey exhibit and thought leadership opportunities to reach your desired audience. Cybersecurity Command Center

Compliance & Privacy	Application Security	oplication Security Threat Manc		User Authentication		Risk Management
Patient Engagement 365						
Digital Health and Wellne	ss Patient-Provider and Portals	Patient-Provider Platforms and Portals		Personal Health Devices and Wearables		enient Care
Behavioral Health	Remote Patient I	Monitoring	Telehealth		Virtuc	Il Care

Artificial Intelligence/Future of Healthcare

Artificial Intelligence / Machine Learning	Robotics		Smart Hospital		AR/VR
Participation Options					
Turnkey Kiosk		10'x10' Turnkey	Package	20'x20'	Turnkey Package
 Turnkey kiosk (Counter with lockable str monitor, keyboard, mouse, (2) stools, p exhibitor branded graphic panel) Electrical and shared hardwire internet 20-minute thought leadership speaking structure Session Recording Company name or logo in marketing /communications Lead scanning through CompuLead App Five (5) exhibitor/client badges 	roduction of connection	 Structure (pre-designed and furnishings Electrical, internet hard mouse, chairs and carpe 20-minute thought leade Session Recording Company name or logo in /communications Lead scanning through Communications Five (5) exhibitor/client 	line, monitor, keyboard, ting. orship speaking session n marketing ompuLead App	 logo/grap Electrical, mouse, ca 20-minute Session Re Company /commun Lead scan 	e thought leadership speaking session ecording name or logo in marketing

HIMSS25 Opportunities to Come

The following will be available in Q2 to select:

- Additional Specialty Pavilion Areas
 - Start Up
 - Professional Development Campus
 - Interoperability Showcase
 - Thought Leadership
 - Sponsorships and more!







Fees and Deposit Requirements



10

HIMSS25 Booth Space Cost and Deposit

HIMSS25 Exhibition Space Pricing

Area	Corporate Member Pricing	Non-Corporate Member Pricing		
Standard Booth Space - Premium Zone	\$43 per square foot	\$50 per square foot		
Standard Booth Space - Zone 1 (Venetian Level 1)	\$42 per square foot	\$49 per square foot		
Single 10'x10' Booth Space (100 sq ft) - either zone	\$5,700	\$6,400		
• With the exception of a single 10x10 booth, all zones have a \$825 fee per corner (if applicable)				
Meeting Place (10'x20') Meeting Place (20'x20')	\$20,000 \$34,500	\$21,600 \$37,500		
Meeting Pods (10'x10')	\$14,000	\$15,100		
Vendor Headquarters (10'x20') Must have an exhibit space to purchase	\$8,300	\$9,000		
Cybersecurity Command Center (excludes overall sponsorship)	\$8,700 - \$41,000	\$9,400 - \$45,000		
Patient Engagement 365 Pavilion (excludes overall sponsorship)	\$8,700 - \$41,000	\$9,400 - \$45,000		
Professional Development Campus (excludes overall sponsorship)	\$2,500	\$2,700		



HIMSS25 Booth Space Cost and Deposit

• **Onsite deposit:** Applies to booths selected between January 28 and March 15, 2024.

Total Rented Space (includes Booths, Meeting Place Rooms, Meeting Pods, Vendor Headquarters, Professional and Specialty Pavilions)	Deposit Amount
100 sq./ft.	\$ 1,500
200-1,000 sq./ft.	\$ 4,800
1,100-2,500 sq./ft.	\$ 8,500
2,600 sp./ft. or above	\$ 22,500

- Remaining deposit schedule
 - May 31, 2024: Remaining balance: 50% due
 - August 30, 2024: Remaining balance: 100% due

<u>Please note that Informa charges a 3% fee for any payments paid via credit card **after** March 15, 2024. The fee will be added to the invoice at the time payment is processed.</u>



Priority Points Opportunity!

Pay 50% of your balance due after initial deposit fees are paid and receive

20 priority points!

Pay 100% of your balance due after initial deposit fees are paid and receive

30 priority points!

Signed contract and payment must be received no later than March 15, 2024.

(points will be applied post conference)

HIMSS Priority Point Information





HIMSS25 Booth Payment Methods

- Pay by Check made payable to Informa Exhibitions U.S. Construction. Checks mail to PO Box 411724, Boston, MA 02241-1724.
- Pay by credit card by logging into your Exhibitor Dashboard; a link will be provided on the invoice (please note a 3% fee will be applied to credit card payments in any single transaction after March 15, 2024).
- Pay by wire per the ACH/Wire instructions below:

ACH/Wire Instructions:

Bank: Bank of America Address: 100 North Tryon St, Charlotte, NC 28255 Phone: 800-432-1000 Swift Code: BOFAUS3N Account Name: Informa Exhibitions U.S. Construction & Real Estate, Inc. ABA Number: (WIRE: 026009593) or (ACH: 021000322) Account Number: 483094322036 Federal Tax ID# is 80-0961214

Informa accepts Purchase Orders and requires payment in full prior to the start of the Event.



Informa Vendor Setup

- If you need to set up Informa as a vendor in your system, please do this before your booth selection appointment.
- Informa W-9 link
- If you require additional setup, please reach out to: <u>eventsbilling@informa.com</u> before <u>March 1</u>,
 <u>2024</u>



Booth Selection Appointment Process



Top 200 Booth Selection Appointments

- If you are selecting in the top 200, emails will be sent the week of February 12, with appointment times and information
- Appointments times are ordered based on HIMSS priority points as of December 31, 2023
- All Top 200 appointments are **CENTRAL TIME**
- All companies receive the same appointment link (the same Microsoft Teams meeting will run all day) so we ask you to call in during your appointment timeframe only
- Exhibitors will be required to sign the booth space contract (online) and pay the booth deposit immediately
 following your selection time. Both steps <u>MUST</u> be completed or booth space <u>WILL</u> be released on the last day of
 the onsite booth selection, <u>Friday, March 15, 2024</u>.
- Please be on time and stick to the schedule as we have back-to-back appointments scheduled for the entire day. If you do not select a booth during the scheduled meeting, HIMSS will move onto the next person.



Onsite Booth Selection Appointments

- Appointments times will be sent out the week of February 12
- Appointment times are Eastern Time Zone since we will be in Orlando
- Booth Selection will take place at the Orange County Convention Center, Hall D, Booth 7058 (adjacent to the Digital Health Technology Park)
- Please look for signage directing you to the room or visit any of our information desks for assistance
- Please show up to appointment 5-10 minutes early to view the floor plan before selecting your space
- Please be prepared to sign the booth space contract (online) and pay the booth deposit. <u>Check or credit</u> <u>card payments accepted.</u>
- Both steps MUST be completed or booth space WILL be released on the <u>last day of booth selection</u>, Thursday, March 15, 2024.
- Once you arrive to the room, there will be instructions on where to go next



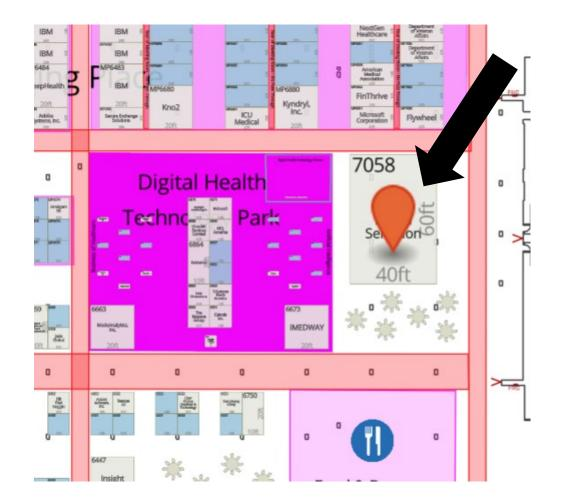
Onsite Booth Selection Operation Hours

Location:

Orange County Convention Center Hall D, Booth 7058 by the Digital Health Technology Park

• Hours:

- Monday, March 4: 1:00 PM 5:00 PM
- Tuesday, March 5: 2:00 PM 5:00 PM
- Wednesday, March 6: 8:00 AM 5:00 PM
- Thursday, March 7: 8:00 AM 3:00 PM





What if I can't make my appointment?

- <u>Is your appointment is in the top 200?</u>
 - Please work with your HIMSS sales manager to schedule a time to select your space prior to HIMSS24
 - OR
 - Come to the HIMSS25 booth selection room onsite during booth selection hours
- <u>My appointment is onsite and I cannot make the assigned time help!</u>
 - Stop by the HIMSS25 booth selectin room anytime after your scheduled appointment, during booth selection hours
- <u>I can't attend HIMSS25 onsite booth selection</u>
 - Please contact your sales manager or <u>Laura Goodwin</u> for information on alternative appointment options.



Floor Plan and Logistics





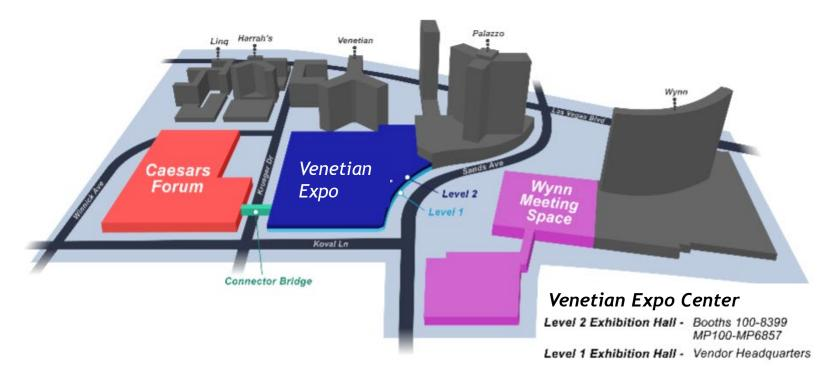
HIMSS25 Floor Plan

- Walk through of floor plan*
- Location of Meeting Place Rooms, Meeting Pods, Vendor Headquarters and Specialty Pavilions Review of zones, corner booths, food concession area, and columns

*HIMSS is in process of setting the floor plan. Please check the floor plan before your booth selection appointment for the most up-to-date version.



HIMSS25 Conference Layout



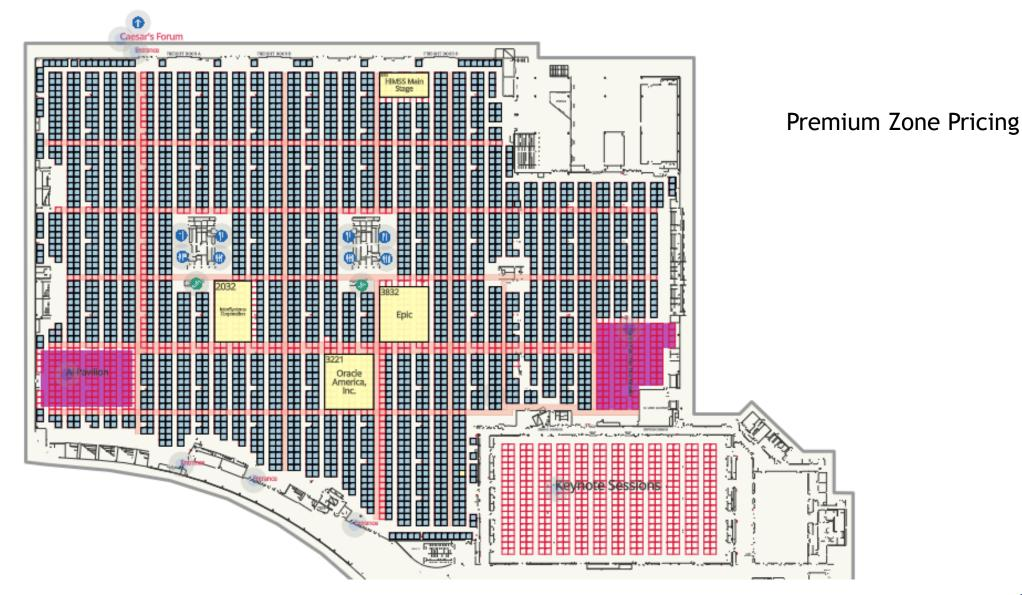
Caesars Forum

Exhibition Hall - Booths C100-C1499 CMP1151-CMP1159



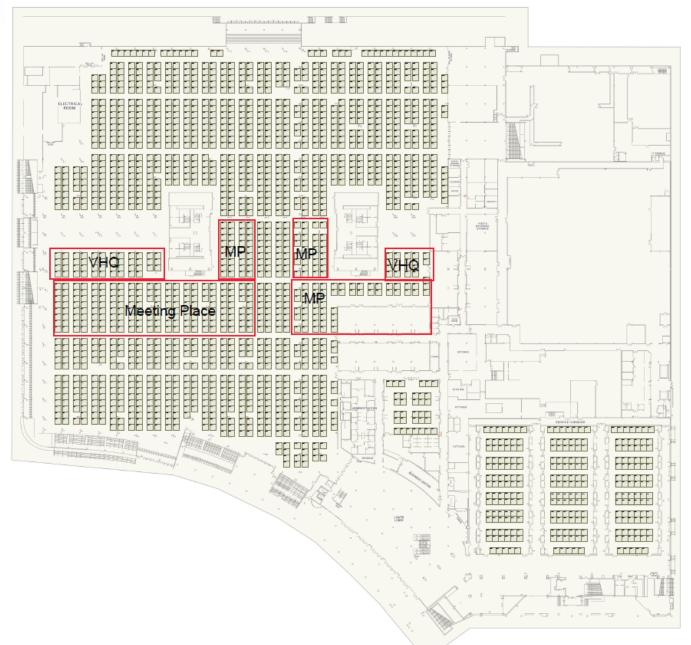


HIMSS25 Floor Plan–Level 2



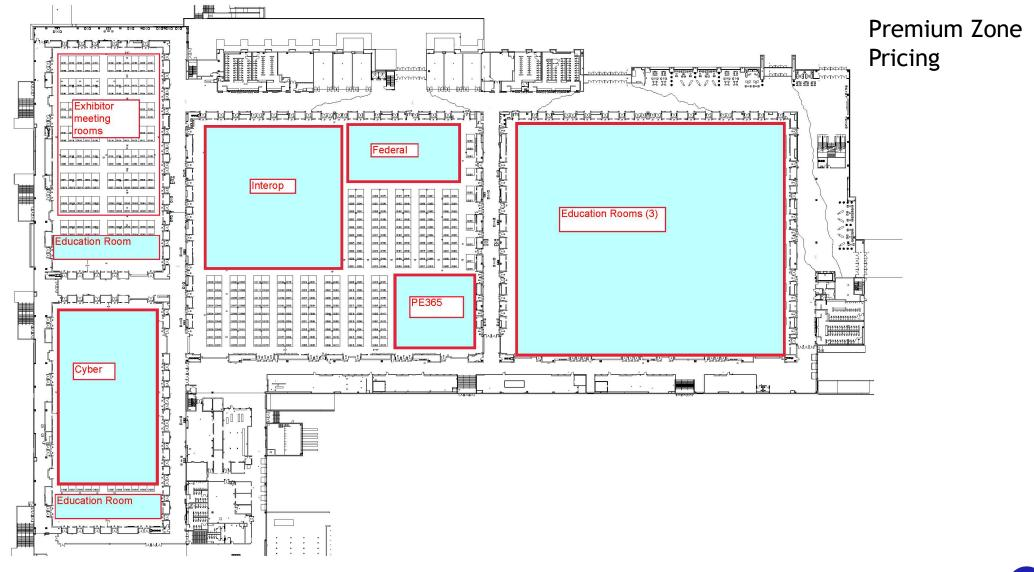


HIMSS25 Floor Plan–Level 1



Zone 1 Pricing

HIMSS25 Floor Plan– Caesar's Forum





General Rules of the Show

- You can secure a booth size of your choice within HIMSS exhibitor rules and regulations. The HIMSS sales team will work with you on configuring your desirable available location and size. There are a few islands preset on floorplan, in order to maximize space
- If booth is along a 20'aisle the 70% rule applies. Example: sq ft along the aisle, there must be a minimum of 70% depth
- Hall A-D ceiling height is 32 feet and the maximum height for your booth or hanging sign is 24'
- Caesars Forum ceiling height is 22-24 feet and maximum height for hanging signs or structure is 16'. Ballroom has limited rig points
- Columns can be wrapped if in booth, but need to leave specialty accessories (fire extinguisher medical equipment etc.) exposed
- Columns range from 2 3.5 feet in diameter
- All electrical/networking will be pulled from ceiling



Additional Booth Selection Information & Resources



HIMSS25 Booth Wait List

- Must have a booth at HIMSS25 to be added to the wait list
- Booths of 20 x 20 or larger can be placed on the wait list.

(10'x10' or 10'x20' booths can not be placed on the wait list but continue to monitor the live floor plan and if you see an open location contact your sales representative)

- Booth moves are done based on priority points as of December 31, 2023
- You will be removed from the booth wait list after one successful move
- Wait list will end <u>August 30, 2024</u>
- Exhibitor is responsible for the price difference with a booth move
- HIMSS25 Booth Wait List Link
- To be placed on this wait list, please stop by the check-in desk in the booth selection room or contact <u>salesinfo@himssconference.com</u>



HIMSS25 Booth Selection Resources

- Live floor plan link: <u>HIMSS25 Floor Plan</u>
- Information about booth selection (including schedule, pricing, payment options):

HIMSS25 Booth Selection Information

 Questions about booth selection? Contact your Sales Manager or: Laura Goodwin – <u>Laura.Goodwin.US@informa.com</u>

*HIMSS is in process of setting the floor plan. Please check the floor plan before your booth selection appointment for the most up-to-date version.



HIMSS26–Save the Dates!

HIMSS26 Las Vegas, NV March 9-13, 2026 Exhibit Dates: March 10-12, 2026 Venetian Expo Center and Caesar's Forum





HIMSS Global Conference & Exhibition Premier Conference Supporter Program



Premier Conference Supporter Program

Global Conference and Exhibition Premier Conference Supporter Program				
Eligibility	Pre-Show Benefits	Onsite Benefits		
✓ Global Conference participation (space/sponsorships) with total spend greater than \$150,000	 First choice on hotel selection before HIMSS Corporate Members - based on priority points (if eligibility is achieved by August 2024) Additional hotel rooms at the Diamond identified hotels, number to be determined by May 2024 Complimentary Conference attendee mailing list Logo Recognition with link to company website on Global Conference Premier Conference Supporter exhibitor web page Logo recognition in the exhibition countdown email that is sent to all pre-registered attendees (sent two weeks prior to show) Pre-show detail of registrants - pre-show deep dive breakdown of titles and worksite Complimentary enhanced listing (Package 2) within exhibitor search on Conference website 	 Company logo and booth number recognition throughout Convention Center 75 additional priority points Meet and greet with press in attendance at Global Conference (cocktail reception) Logo and booth number recognition on exhibition lobby electronic entrance units Company and booth number highlighted on way finders located throughout the exhibit hall Company logo and booth number recognition on all printed maps onsite Daily detail on registration numbers sent directly to your email each day of conference 		
	 HIMSS to deliver premium conference supporter press release to credentialed press three weeks prior to global conference 	 Post Show attendee list Deep dive detailed Global Conference attendee demographics *Available to exhibitors with a booth size greater than 4800 square feet 		



r + + r r + + + + + r r + + + + + + + r r + + + + + + + + + + r r + + + + + + + + + + r r + + + + + + + + + + r r + + + + + + + + + r r + + + + + + + + r r + + + + + + + + rr + + + + + + + r

Questions?



Questions?

Contact <u>salesinfo@himssconference.com</u> or your Sales Manager



Deborah Caruso Senior Sales Executive 312.305.1734 Deborah.Caruso@informa.com



Jim Collins Director, Sales 312.848.1067 <u>Jim.Collins@informa.com</u>



Lisa Currier 312.520.5077 Senior Sales Executive Lisa,Currier@informa.com



Jessica Daley 312.305.4309 Director, Business Development Jessica.Daley@informa.com



Laura Goodwin

Sales Operations Lead 312.305.3975 Laura.Goodwin.US@informa.com



Matt Gutierrez Sales Operations Specialist Matthew.Gutierrez@informa.com



Erica Thomas 312.305.4355 Sales Executive <u>Erica.Thomas@informa.com</u>



Rebecca Washler

Vice President, Sales 312.305.3952 <u>Becky.Washer@informa.com</u>







.

36